

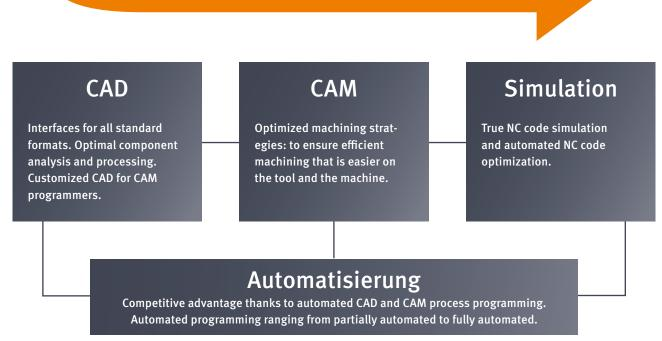
Complete CAM Solution for Efficient Blow Mold Machining



in Tool and Mold Making

As a pioneer of 5-axis milling technology, we laid the foundations for reliable and efficient machining of components in tool and mold making more than 25 years ago. The innovative *hyper*MILL[®] CAM system has been setting standards ever since and also offers a complete solution for blow molders, which covers every-thing from the data import to NC code simulation and automation. *hyper*MILL[®] enables you to meet strict requirements, regardless of whether your products are destined for the food, beverage, pharmaceutical, or household goods industries. We also use a customer-oriented development process and work closely with machine tool and cutter manufacturers to ensure that *hyper*MILL[®] will continue to fulfill requirements in terms of quality and machining times, and can improve processes in the future, too.


Continuity from CAD to NC code






Cur aim is to develop innovative and practical solutions for our customers entire process chains."

Stefan Jacobs, Product Manager Tool and Mold Making OPEN MIND Technologies AG





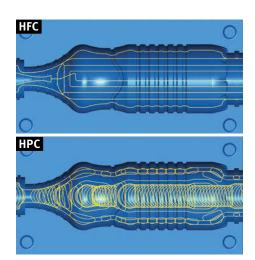
Roughing


Various roughing strategies

High-feed cutting (HFC) that boasts very high feedrates as well as high-performance cutting (HPC) with spiral and trochoidal tool movements are available for roughing blow molds. You can use the most efficient variant to rough the material as quickly as possible, depending on the shape of the blow mold.

Features

- Highly efficient and proven strategies
- Calculation based on stock
- True-to-detail tool mapping





Rest Stock Roughing

Highly dynamic and stock-based toolpaths ensure that residual stock is re-roughed effectively in the areas that could not be reached during the previous roughing job.

Rest Stock Finishing

Proven strategies for finishing residual stock guarantee high-quality milling results. The machining processes are highly efficient and precise thanks to the optimized toolpaths that run parallel to the contour.

Finishing

High precision surface mode delivers perfect surfaces

*hyper*MILL[®] offers the "High precision surface mode" for finishing surfaces that have especially strict quality requirements. The toolpaths are calculated on the original surfaces, which means machining tolerances are also factored in down to the micrometer.

Features

- Toolpath calculated directly on the CAD surfaces
- Excellent surfaces at the push of a button
- Facet-free surfaces

Surface Extension

The "Automatic surface extension" function can be used during programming to extend the circumference of selected milling surfaces.

Advantages

- > Precise component edges for clean mold separation
- Automatic protection of adjacent surfaces
- > Reduced CAD design work
- > Fast and convenient programming

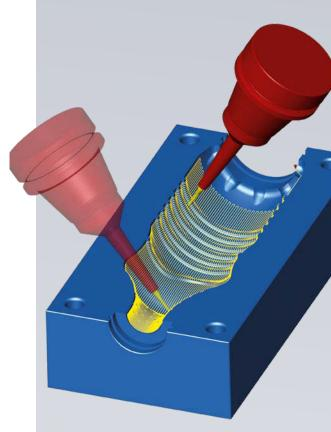
Smooth Overlap

Transition areas are blended automatically to improve the quality of the surface:

- > When machining with various strategies
- > When machining with different tools> When machining with a modified tool
- inclination

Advantages

- > No measurable transition
- > No rework machining required





5-axis Radial Machining

Specially developed CAM strategy

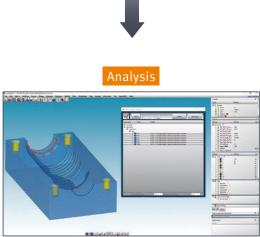
Thanks to a new radial projection method, the toolpaths are calculated very quickly, and the user can various machining strategies to respond flexibly to the existing component conditions. The 5-axis inclination of the tool is controlled by simple tilt options in the strategy, regardless of whether 3+2 or 5-axis simultaneous machining is involved.

Advantages

- Perfectly suited for blow molds
- High-quality surfaces thanks to the toolpaths being calculated on the CAD surfaces
- The 5-axis inclination is easy to control



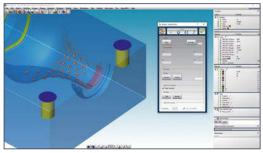
Includes feature, model, and manufacturing information (PMI)



■ Check the quality of faces/solids ■ Find double entities ■ Range of analysis functions: Draft angle, undercuts, radii, spherical face analysis, and so on



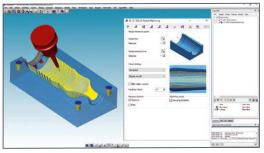
Processing/repair



 Repair faults in surfaces or solids
Convert faces/solids
Set boundaries
Close holes
Create assistance elements: Surface extensions, curves, and so on



Programming



 Tailor-made selection and filter functions Integrated CAD functions in *hyper*MILL[®] machining jobs Set boundaries Extend faces

hyperMILL[®] CAD for CAM

Powerful CAD platform

A modern CAD kernel developed in-house that provides the basis for our powerful CAD/CAM system. Interfaces for all standard as well as less-common formats enable third-party data to be imported easily, even with large 3D models and vast volumes of data.

CAD for CAM

CAM programmers use CAD systems differently from most engineers. That's why we have developed special CAD functionalities in *hyper*MILL[®], which are fully oriented to the requirements of CAM users.

To be more specific, specially developed functions simplify the daily tasks of CAM programmers. Once the data has been imported, analysis and repair functions make sure that it is of the quality needed to make programming successful. Tasks such as "Create support entities", "Close holes and drill holes," or even "Extend faces on the model" are quick and easy to execute with *hyper*MILL[°]. Customized filters, selection commands, and a clear visibility control make working intuitive and efficient.

Another highlight is that the user will also find CAD functions integrated directly into the CAM strategies, such as for extending faces automatically.

hyperMILL[®] VIRTUAL Machining

*hyper*MILL[®] VIRTUAL Machining allows you to simulate, analyze and optimize your manufacturing process. The perfect virtual rendering of the machine combined with NC code simulation enables process control at a level that has never been achieved before.

Highly Efficient and Reliable: Simulation Based on NC Code


- Full simulation of all movements, including link movements
- Quick collision check that can be carried out independently of the simulation
- Bidirectional linking of NC block and hyperMILL[®] job enables the respective machining job to be allocated quickly
- Fast comparison of origins and tools with the actual machine configuration
- Display of axis limitations
- Comprehensive analysis functions

Connected Machining

- Readout of zero-point definitions, tool data, and critical machine parameters from the controller, including comparison with the data stored in *hyper*MILL^{*}
- Quick NC program transfer
- Remote operation of CNC machines
- Synchronization of the simulation with the machine's NC block

NC Code Optimization

- Automatic solution selection for multi-axis machining
- Optimized movements
- Automatic connection paths between operations – smooth linking
- Kinematically optimized machining



HEADQUARTERS	OPEN MIND Technologies AG Argelsrieder Feld 5 • 82234 Wessling • Germany Phone: +49 8153 933-500 E-mail: Info.Europe@openmind-tech.com Support.Europe@openmind-tech.com	
PORTUGAL	OPEN MIND Technologies Portugal, Unipessoal, Lda Edifício Centro de Negócios MAPER • Fração N e O Estr. Nacional 242, Km 9,2 • 2430-074 Marinha Grande Phone: +351 244 023 359 E-mail: Info.Portugal@openmind-tech.com	• Portugal
SWEDEN	OPEN MIND Technologies Scandinavia AB Älvhålegatan 34 417 28 Gothenburg • Sweden E-mail: Info.Scandinavia@openmind-tech.com	
ИК	OPEN MIND Technologies UK Ltd. Unit 3 • Bicester Business Park Telford Road • Bicester • Oxfordshire OX26 4LN • UK Phone: +44 1869 290003 E-mail: Info.UK@openmind-tech.com	
USA	OPEN MIND Technologies USA, Inc. 1492 Highland Avenue, Unit 3 • Needham MA 02492 • U Phone: +1 888 516-1232 E-mail: Info.Americas@openmind-tech.com	SA
BRAZIL	OPEN MIND Tecnologia Brasil LTDA Av. Andromeda, 885 SL2021 06473-000 • Alphaville Empresarial Barueri • Sao Paulo • Brasil Phone: +55 11 2424 8580 E-mail: Info.Brazil@openmind-tech.com	
ASIA PACIFIC	OPEN MIND Technologies Asia Pacific Pte. Ltd. MOVA Building, 22 Jalan Kilang • #03-00 Singapore 159419 • Singapore Phone: +65 6742 95-56 E-mail: Info.Asia@openmind-tech.com	
CHINA	OPEN MIND Software Technologies China Co., Ltd. Suite 1608 • Zhong Rong International Plaza No. 1088 South Pudong Road Shanghai 200120 • China Phone: +86 21 588765-72 E-mail: Info.China@openmind-tech.com	
INDIA	OPEN MIND CADCAM Technologies India Pvt. Ltd. No. 610 and 611 • 6 th Floor • 'B' Wing No. 6, Mittal Tower, M.G. Road Bangalore 560001 • Karnataka • India Phone: +91 80 2676 6999 E-mail: Info.India@openmind-tech.com	
JAPAN	OPEN MIND Technologies Japan K.K. Albergo Musashino B101, 3-2-1 Nishikubo Musashino-shi • Tokyo 180-0013 • Japan Phone: +81-50-5370-1018 E-mail: Info.Japan@openmind-tech.com	
TAIWAN	OPEN MIND Technologies Taiwan Inc. Rm. F, 4F., No.1, Yuandong Rd., Banqiao Dist. New Taipei City 22063 • Taiwan Phone: +886 2 2957-6898 E-mail: Info.Taiwan@openmind-tech.com	OPEN MIND Technologies AG is represented worldwide with own subsidiaries and through competent partners and is a member of the Mensch und Maschine technology group, www.mum.de



We push machining to the limit

www.openmind-tech.com